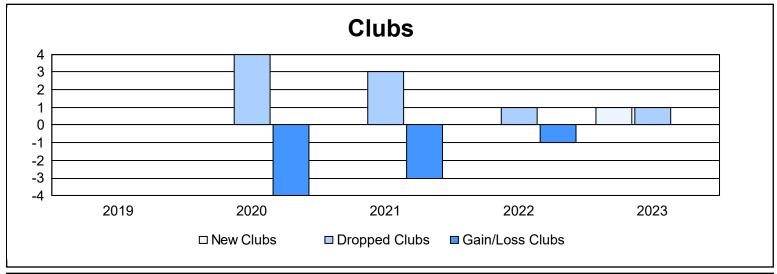
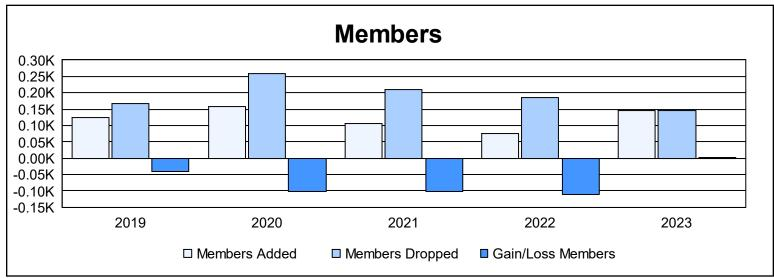
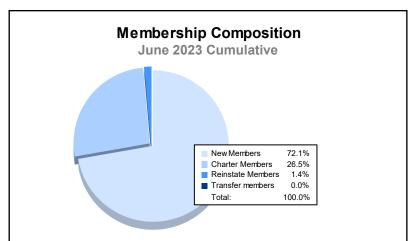
District 331 C

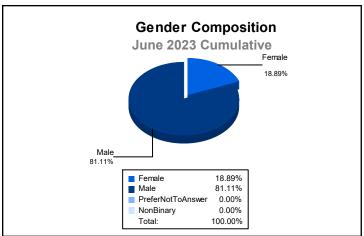
As of June 2023 Cumulative

Year	New Clubs	Dropped Clubs	Gain/ Loss Clubs	New Members	Charter Members	Reinstate Members	Transfer Members	Total Member Added	Total Members Dropped	Gain/ Loss Members
2018-2019	0	0	0	120	0	4	1	125	167	-42
2019-2020	0	4	-4	152	0	3	2	157	260	-103
2020-2021	0	3	-3	97	1	2	6	106	209	-103
2021-2022	0	1	-1	72	0	2	2	76	186	-110
2022-2023	1	1	0	106	39	2	0	147	146	1
Average	0	2	-2	109	8	3	2	122	194	-71









MBR0065 Page 2 of 2 3/6/2024 2:33:45PM